## CLIMATE LEADERSHIP: HOW CITIES WILL GET THE JOB DONE

**BRENDAN SHANE and ERIC AST** 

www.c40.org



**THIS IS C40** 

## 92 of the world's leading megacities working together to tackle climate change





"As mayors, we all face similar challenges and have to innovate to solve them, often in the same ways.

The C40 network connects us all, enabling us to share ideas and collaborate, working together towards a greener, healthier future."

### Mayor of Paris and C40 Chair, Anne Hidalgo



The power of networks is in building on individual strength of members and then driving collective action

Relationships are critical at all levels – mayors and staff

25% of city action tied directly to knowledge sharing

### THIS IS C40 Promoting Ambitious Climate Action in Cities



Goal 1	Engage mayoral leadership
Goal 2	Support cities to prepare robust inventories and ambitious targets and plans
Goal 3	Accelerate action through peer-to-peer exchange, direct support, and strategic partnerships
Goal 4	Remove barriers to city climate action (technical, organizational, political, and financial)
Goal 5	For non-C40 cities, provide thought leadership, agenda-setting communications, and world class events to inspire and transfer knowledge

C40 BUSINESS PLAN: MOVING THE PARIS AGREEMENT FROM ASPIRATION TO ACTION

### **CONNECTIVITY – ALIGNMENT – COLLECTIVE IMPACT**

## Targeted initiatives across key elements of a low-carbon and climate-resilient city



Adaptation & Water



Transportation



Solid Waste



Urban Planning & Development



Energy



Finance & Economic Development

### Planning, Measurement & Reporting



#### **NETWORKS & INITIATIVES**

ADAPTATION & WATER

Climate Risk Assessment Connecting Delta Cities Cool Cities

TRANSPORTATION

Bus Rapid Transit Low Emission Vehicles Walking and Cycling Mobility Management

SOLID WASTE

Sustainable Solid Waste Systems Waste to Resources

URBAN PLANNING & DEVELOPMENT

Land Use Planning Low-Carbon Districts Food Systems

#### ENERGY

Private Building Efficiency Municipal Building Efficiency Clean Energy

FINANCE & ECONOMIC DEVELOPMENT

Green Growth Sustainable Infrastructure Finance



### Learning from leaders in clean transportation

 Shenzen full electric bus fleet (10,000+)

C4C

000

 US mayors issue EVRFI for 125,000+ vehicles

of LONDON greener streets through



## Learning to reinvent our built environment

- Netzero building codes in Vancouver
- Reinventing Paris now a global Reinventing Cities competition on public & green space





### Learning to cool our cities

- NYC cool city program includes coating 2 million sf of cool roofs, reducing 830 tonnes CO2e
- Heat Island and health studies in DC, Tokyo, Toronto

C40 BUSINESS PLAN: MOVING THE PARIS AGREEMENT FROM ASPIRATION TO ACTION

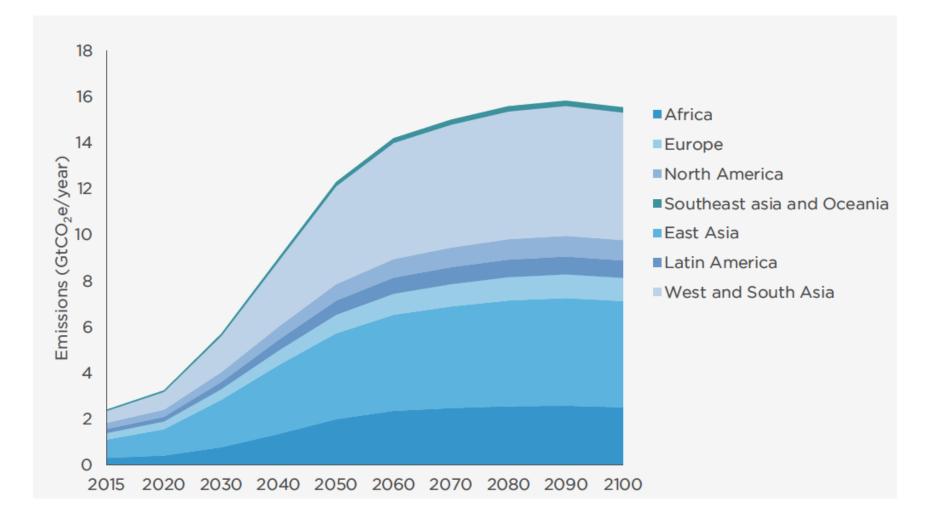
### **CONNECTIVITY – ALIGNMENT – COLLECTIVE IMPACT**

# C40 cities delivering the Paris Agreement DEADLINE 2020 PROGRAMME

If we do not take sufficient action now, it will be IMPOSSIBLE to deliver the ambition of the Paris Agreement to limit global warming to 1.5°C

C40 CITIES

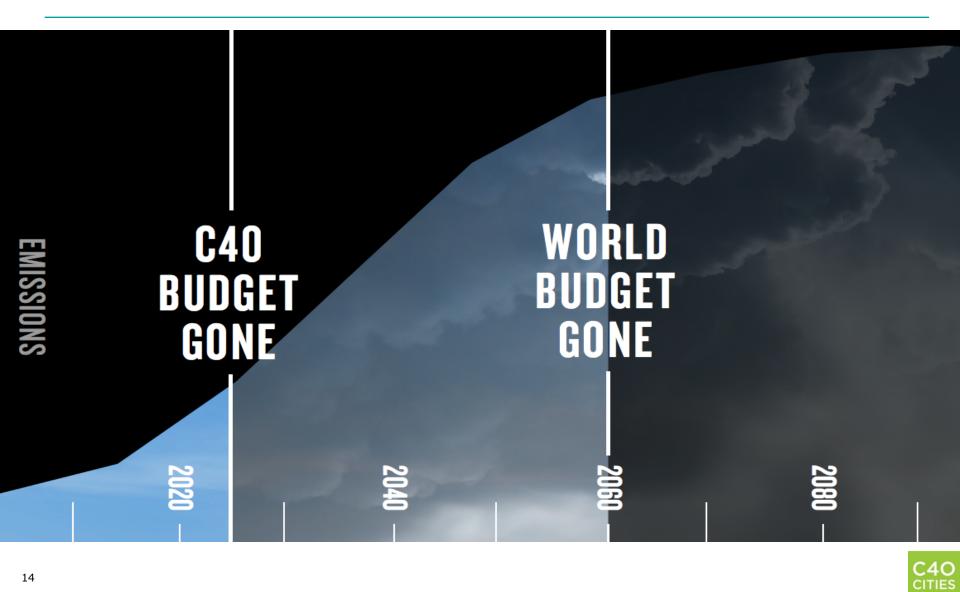
## The scope of the challenge






**DEADLINE 2020** 

Business as usual consumes the carbon budget in 10 years



## **We have a roadmap for responding to climate change**




- At COP21 in 2015, nations achieved the Paris Agreement aiming to limit global temperature increases to 1.5°C and promoting climate resilience
- Afterwards C40 asked: "what would it take for C40 cities to collectively, and individually, deliver the Paris Agreement?" in terms of both mitigation and adaptation
- At the C40 Mayors Summit in December 2016, we launched the response: **Deadline 2020**
- Deadline 2020 is the result of a year long research project between C40 and the consultancy Arup
- It is **the world's first road map** that shows how cities can achieve the Paris Agreement
- This **ongoing** work will help guide cities in avoiding the worst of climate change



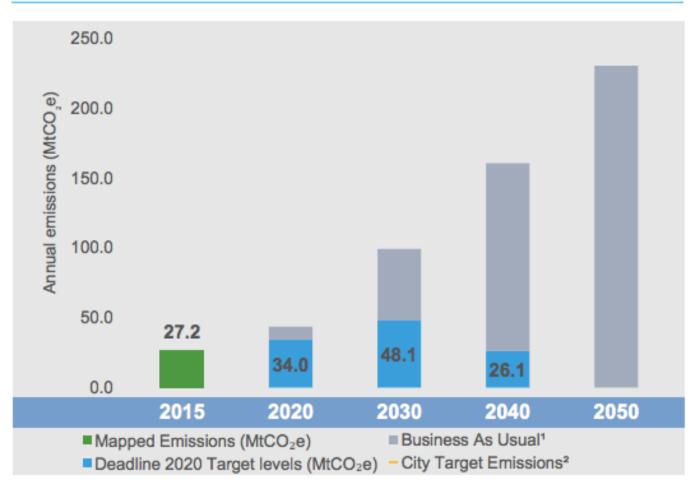
**DEADLINE 2020** 

## From 2020, new ambition and innovation to reduce emissions and increase benefits



## **What the 1.5°C trajectory looks like**

Figure E1. City annual emissions to 2050





C40 BUSINESS PLAN: MOVING THE PARIS AGREEMENT FROM ASPIRATION TO ACTION

### **CONNECTIVITY – ALIGNMENT – COLLECTIVE IMPACT**

### ONLY DECISIVE CLIMATE ACTION WILL DELIVER NEEDED REDUCTIONS IN EMISSIONS & RISK

**PTRIG** W

1

**ALL NEW HOMES** 

**TO PASSIVHAUS** 

025

ZERO

WASTE TO

**5 YEARS** 

2

**STANDARD BY** 

12

## FULL CLIMATE RISK ASSESSMENT DONE BY 2020

**RETROFIT AL** 

**EXISTING** 

**BUILDINGS BY** 

2035

#### **DEADLINE 2020**

### **Ensuring Inclusive Climate Action**



- Delivering tools and peer-to-peer support to promote equity in action
- Making the case for climate action
  - Understanding climate benefits -> more climate action
  - Ensuring benefits are inclusive and accessible
    - Inclusion -> scaling climate action citywide to maximize impact

**Mayors can lead a global transformation** 





## HOW C40 WORKS WITH DATA



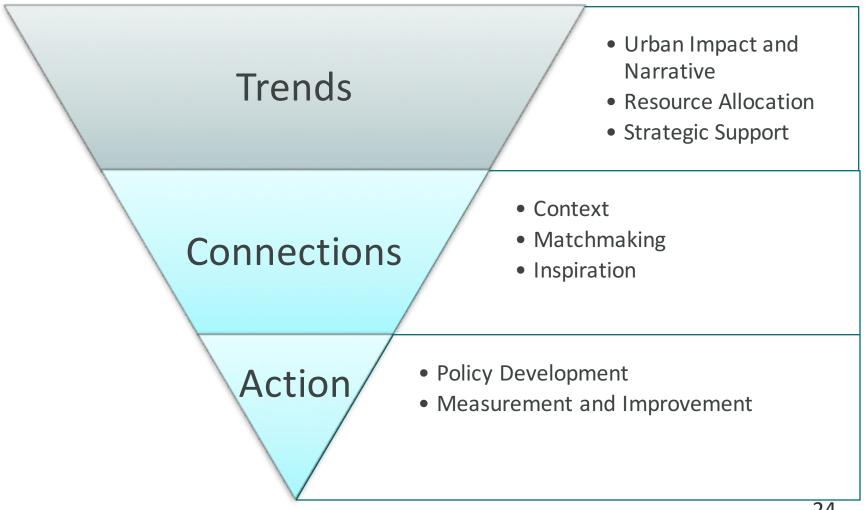
## In the beginning there was nothing, which exploded.

Terry Pratchett



C40's approach is framed by 3 general objectives






## C40 has a number of approaches to data-driven problem solving



Research **Standards & Framework Development Technical Assistance** Direct Access Tools & Content

C40 research includes frameworks and data on climate action, mayoral powers, and action benefits




40 Cities 4,734 Actions





C40 research includes frameworks and data on climate action, mayoral powers, and action benefits






### C40 research includes frameworks and data on climate action, mayoral powers, and action benefits



Cities 9,831



## C40 research includes frameworks and data on climate action, mayoral powers, and action benefits






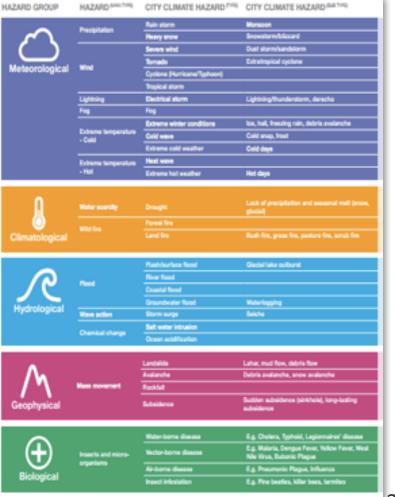
## C40 research includes frameworks and data on climate action, mayoral powers, and action benefits





## Standards improve the comparability, and accountability of data







## Providing direct access to data and custom data products facilitates connection, action, and monitoring

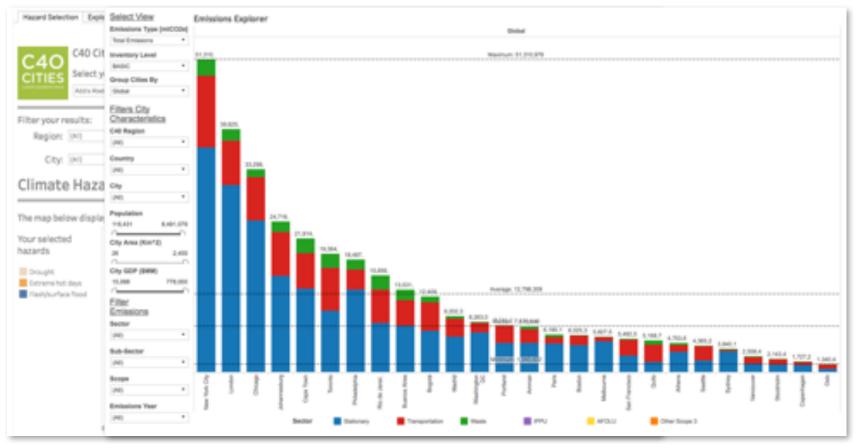


C40 CITIES Sele	Cities: Hazard M cityour city: Join		highest risk haz		
Filter your results					
Region: (N1)	-	Hazard:		Vulnerability Assessment Re	
City: (H)		Hazard Probability:	(84)	Adaptation Plan Re	orted: (A)
and the		Hazard Consequence:	(84)	Action Reported for I	lazard: (A)
Drought Extrame hut days Flash/surface flood		Creat	and of	Validi Annua Annua	Darguen
		Cuderos milito U	A DEC	Lagor Daries Began	Autors



## Providing direct access to data and custom data products facilitates connection, action, and monitoring

### **Online & Interactive dashboards**



C4C

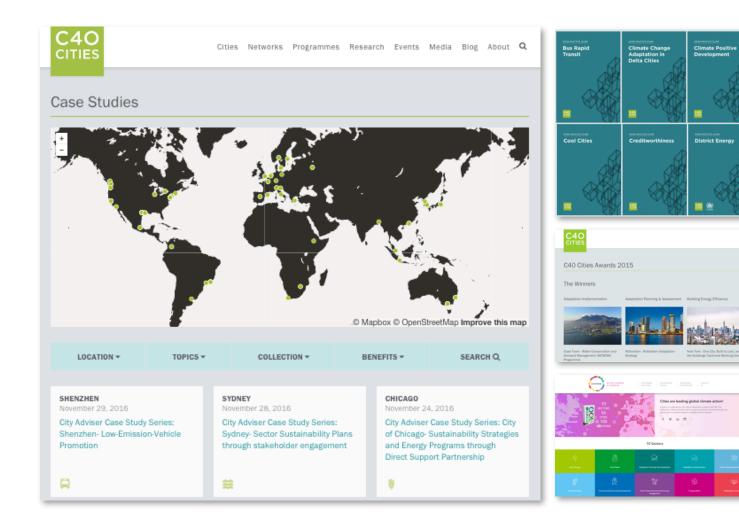
## Providing direct access to data and custom data products facilitates connection, action, and monitoring

### **Online & Interactive dashboards**



### Searchable platforms make city solutions accessible



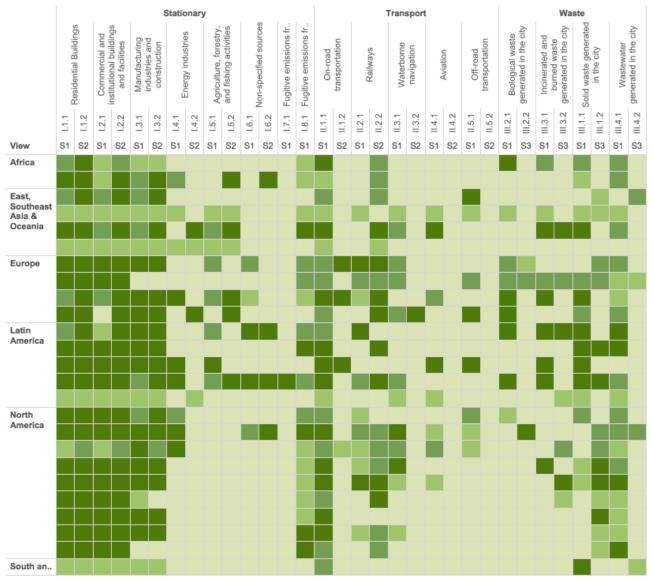


### Emissions data indicates key emissions sectors





### C40 DATA AND ANALYTICS And identifies data quality gaps



C40 CITIES CLIMATE LEADERSHIP GROUP

This heatmap displays average scores for the activity data and emission factors reported by cities and weighted according to the share of emissions from each activity. The two averages were multiplied to obtain an overall data quality score for each GPC sub-sector differentiated by scope.

37

Quito uses GIS to map ecosystems, estimate future deforestation rates, and prioritize adaptation measures



## 60%

Portion of Quito's high-altitude territory covered by vegetation

## 175,000

Hectares protected under a Municipal Protected Areas scheme.

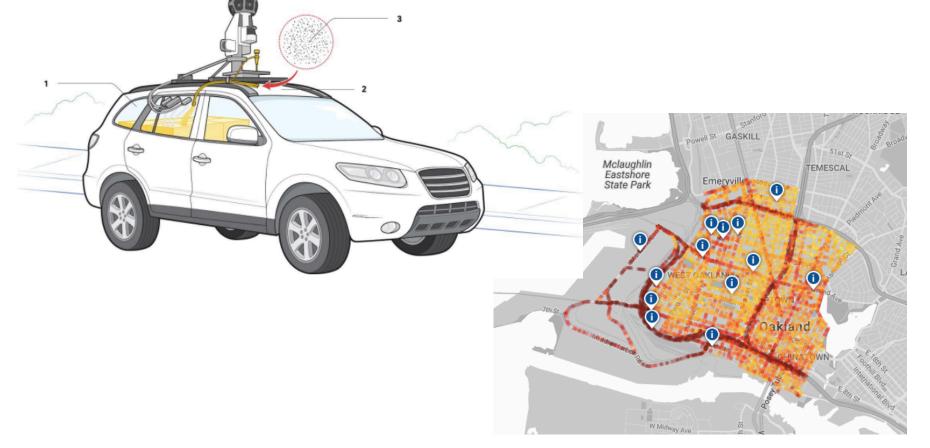
## **5%**

Annual emissions reduction from sequestration

Source: https://www.google.com/intl/en/about/stories/future-of-anti-pollution-tech/ https://www.edf.org/airqualitymaps

### C40 DATA AND ANALYTICS

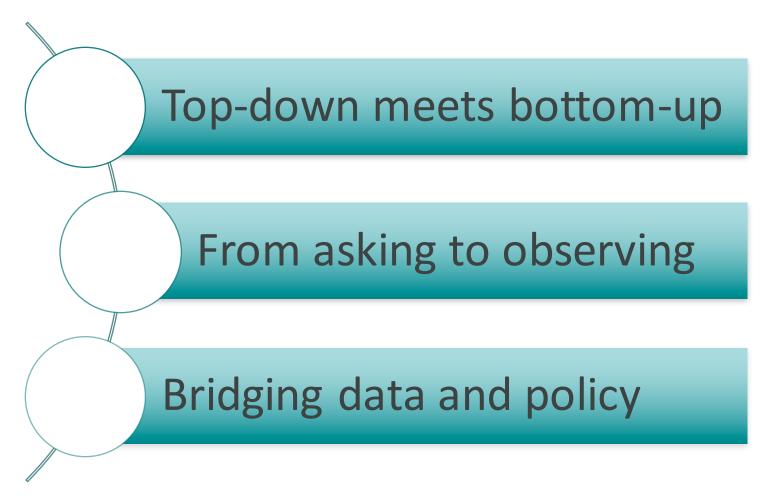
## Oakland, California worked with the EDF and Google to assess air quality with mobile sensors





C40's work and partnerships evolve with key focal points





### THANK YOU

